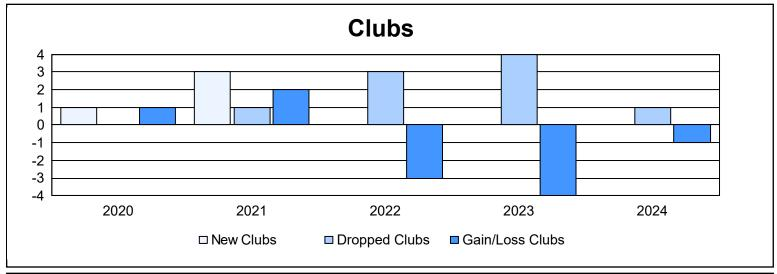
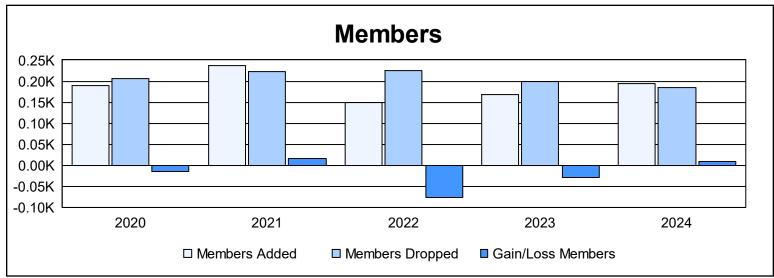
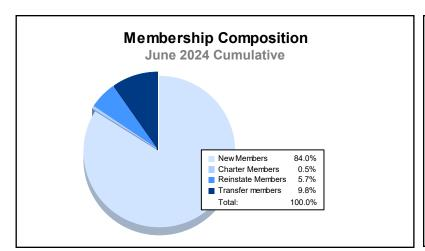
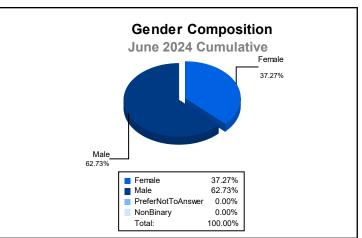
District 201C2 As of June 2024 Cumulative

Year	New Clubs	Dropped Clubs	Gain/ Loss Clubs	New Members	Charter Members	Reinstate Members	Transfer Members	Total Member Added	Total Members Dropped	Gain/ Loss Members
2019-2020	1	0	1	144	20	0	25	189	205	-16
2020-2021	3	1	2	151	70	9	8	238	222	16
2021-2022	0	3	-3	113	2	9	26	150	226	-76
2022-2023	0	4	-4	144	0	11	14	169	198	-29
2023-2024	0	1	-1	163	1	11	19	194	184	10
Average	1	2	-1	143	19	8	18	188	207	-19









MBR0065 Page 2 of 2 8/14/2024 5:23:40PM